Vector Frame S-01

VF-S-01

Vector Frame is a collection of modern extrusion-based fabric graphic banner displays. Vector Frame is easy to assemble and disassemble and provides your choice of single-sided or double-sided integrated fabric graphic murals.



We are continually improving and modifying our product range and reserve the right to vary the specifications without prior notice. All dimensions and weights quoted are approximate and we accept no responsibility for variance. E&OE. See Graphic Templates for graphic bleed specifications.

features and benefits

- 50mm silver extrusion frame
- Single or double-sided SEG dye-sublimated fabric graphics
- Easy assembly

- Comes packaged in one OCS wheeled molded case for transport or storage
- Lifetime hardware warranty against manufacturer defects

dimensions

Hardware	Graphic
Assembled unit: 35.4375" w x 35.4375" h x 13.8"d approx. 900mm(w) x 900mm(h) x 350mm(d)	Graphic A: Total visual area: 35.4375"w x 35.4375"h 900mm(w) x 900mm(h) Refer to related graphic templates for more information
Shipping	
Shipping dimensions: One OCS case: 19"l x 19"w x 45"h 483mm(l) x 483mm(w) x 1143mm(h) Approximate shipping weight: (entire kit) 32 lbs/14.5 kg	

additional information


Graphic Material: Dye-sublimated fabric

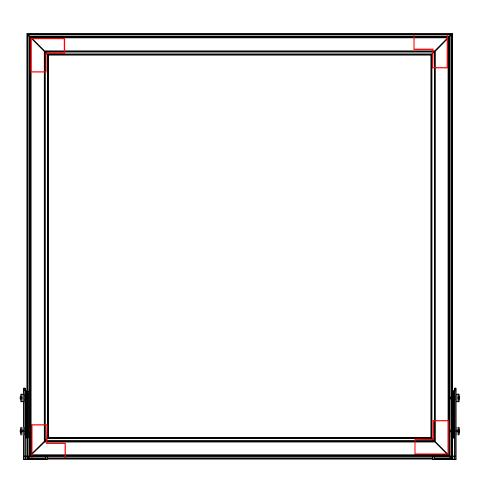
Optional lighting available

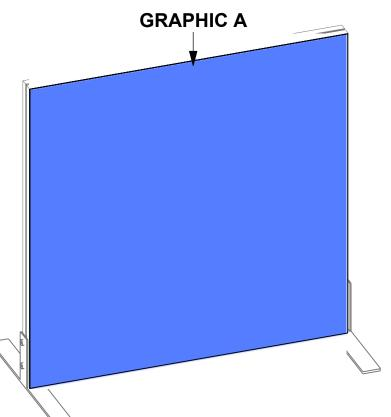


Code	#	Description		
F10	4	PHFC2-900-1[35.43"] (Mitre / Corner Lock Both ends - No Locks)		
CORNER LOCK	4	90 DEGREE CB9 CORNER LOCK CONNECTOR		NOTE: TURN EACH <u>CAM</u>
SW-FOOT	2	500MM FLAT FOOT FOR SMARTWALL FRAMES		A LITTLE BIT, AND THEN GO BACK AND TIGHTEN
				BOTH TO THE PROPER
				TENSION.
				~
				CAM
				CORNER LOCK
			F40	
			F10	ħ
				OODNED LOOK
				CORNER LOCK
				ž-
				* I I
			OODNED LOOK	
		CORN	CORNER LOCK	HORIZONTAL EXTRUSION VERTICAL EXTRUSION
		CORNI	ER LOCK	extrusion a cox Thanble
			 	
H		 		
				Slide CORNER LOCK together with extrusion. Then tighten the screws to lock the CORNER LOCKs together
			000015010016	to lock the CORNER LOCKs together
			CORNER LOCK	
			RNER LOCK	
			WER LOOK	2- SLIDE
				2- SLIDE EXTRUSION INTO LN-100
			F10	
			1- LOOSE THU	MBSCREWS
			SW-FOOT	
				h
			SW-FOOT	
d				
1		 •	3. CEN	JTLY TIGHTEN
			SW-FC	OOT IN PLACE SW-FOOT

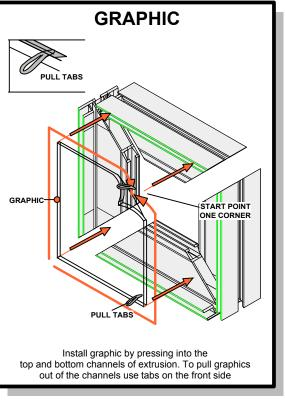
Code	#	Description	
GRAPHIC A	1	35.43"H X 35.43"W SINGLE SIDED DYESUB GRAPHIC (UNLINED) PRINTED ON OXFORD W/ FCE-2 ALL 4 SIDES	

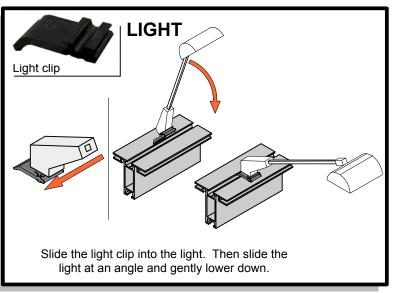












Vector Frame Backwall and Exhibit Kits



smartwall banner R 01



smartwall banner R 02



smartwall banner R 03



smartwall banner R 04



smartwall banner R 05



smartwall banner S 01



smartwall banner S 02



smartwall banner S 03



smartwall banner S 04



smartwall kit 01



smartwall kit 02



smartwall kit 03



smartwall kit 04







