
# Hopup

### A variety of sizes, kits and options of Hopup displays are available.

Hopup tension fabric displays are simple, versatile and can be set up in seconds. Hopups feature a lightweight, durable frame that holds a curved or straight fabric mural. Simply attach the graphic, pop (expand) the frame and you have an exhibit. All curved and straight Hopups are available with and without end caps.



**NEW** stabilizer feet on all straight frames 3 guads high





We are continually improving and modifying our product range and reserve the right to vary the specifications without prior notice. All dimensions and weights guoted are approximate and we accept no responsibility for variance. E&OE. See Graphic Templates for graphic bleed specifications.

### features and benefits:

- NEW lighter weight anodized silver frame with a smaller footprint
- NEW stabilizer feet on all straight frames 3 guads high
- NEW grey in-molded Velcro end caps
- Supports an integrated fabric graphic mural (end caps also available)

#### - Rolling carry bag included with all units - LED lighting available

- Lifetime hardware warranty against manufacturer defects

- Easy assembly

- Graphics sizes changed slightly due to new frame sizes vet old graphics are compatible with new frames

## dimensions:

#### Hardware:

#### Straight Frames:

**1x1:** 31"w x 31"h x 12.25"d **2x1:** 60.5" w x 31" h x 12.25" d **2x2:** 60.5" w x 60.5" h x 12.25" d **3x2:** 89.5" w x 60.5" h x 12.25" d **2x3:** 60.5" w x 90" h x 29" d **3x3:** 89.5" w x 90" h x 29" d **4x3:** 119"w x 90"h x 29"d **5x3:** 147 25"w x 90"h x 29"d Curved Frames:

**2x1:** 64" w x 31" h x 12.25" d **2x2:** 64" w x 60 5" h x 12 25" d 3x2: 92"w x 60.5"h x 12.25"d **2x3:** 64"w x 89.5"h x 12.25"d **3x3:** 92"w x 89.5"h x 12.25"d **4x3:** 116.25" w x 89.5" h x 12.25" d **5x3:** 136.5" w x 89.5" h x 12.25" d

#### Shipping: All kits ship in one box

#### Straight Frames:

**1x1:** 37" | x 10" w x 10" h / 10 lbs. **2x1:** 37" | x 10" w x 10" h / 12 lbs. **2x2:** 37" | x 10" w x 10" h / 16 lbs. **3x2:** 37" | x 13" w x 12" h / 21 lbs **2x3:** 37" | x 13" w x 12" h / 24 lbs. **3x3:** 37" | x 13" w x 12" h / 28 lbs. **4x3:** 37" | x 15" w x 13" h / 35 lbs. **5x3:** 37" | x 15" w x 13" h / 37 lbs. Curved Frames:

**2x1:** 37" | x 10" w x 10" h / 12 lbs. **2x2:** 37" | x 10" w x 10" h / 16 lbs. **3x2:** 37" | x 13" w x 12" h / 21 lbs. 2x3: 37" | x 13" w x 12" h / 20 lbs. **3x3:** 37" | x 13" w x 12" h / 25 lbs. **4x3:** 37" | x 15" w x 13" h / 32 lbs. **5x3:** 37" | x 15" w x 13" h / 35 lbs. **Total Visual Area:** Straight Frames: **1x1:** 55" w x 31" h **2x1:** 84.25" w x 31" h **2x2:** 84 25" w x 60 25" h **3x2:** 113.5" w x 60.25" h **2x3:** 84.25" w x 89.5" h **3x3:** 113.5" w x 89.5" h **4x3:** 142 5"w x 89 5"h **5x3:** 171 5"w x 89 5"h

Graphic with end caps:

#### **Curved Frames:**

**2x1:** 79.75" w x 31" h **2x2:** 79.75" w x 60.25" h **3x2:** 106.5" w x 60.25" h **2x3:** 79.75" w x 89.5" h **3x3:** 106.5" w x 89.5" h **4x3:** 133.5"w x 89.5"h **5x3:** 161"w x 89 5"h

#### Graphic with no end caps:

#### Straight Frames:

**1x1:** 31"w x 31"h **2x1:** 60 25" w x 31" h **2x2:** 60.25" w x 60.25" h **3x2:** 89.5" w x 60.25" h 2x3: 60.25" w x 89.5" h **3x3:** 89.5" w x 89.5" h **4x3:** 118.5" w x 89.5" h **5x3:** 147.5" w x 89.5" h

**Curved Frames: 2x1:** 55.75" w x 31" h **2x2:** 55.75" w x 60.25" h **3x2:** 82.5" w x 60.25" h **2x3:** 55 75" w x 89 5" h 3x3: 82.5" w x 89.5" h **4x3:** 109 5"w x 89 5"h **5x3:** 137" w x 89.5" h

\*All dimensions available in millimeters Please be sure to include a 2" bleed around perimeter. Refer to related graphic template for more information.

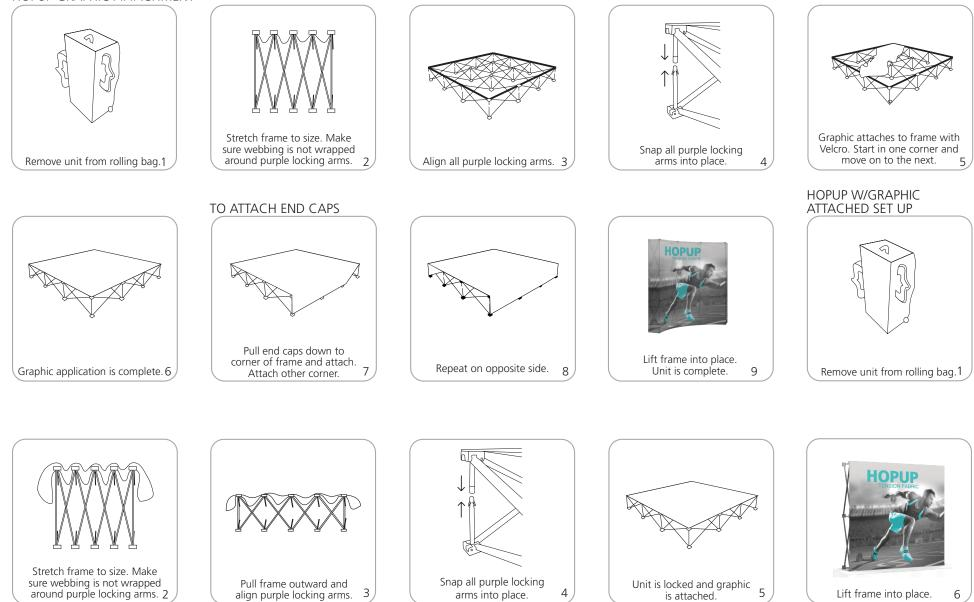
Visit exhibitors-handbook.com/graphic-templates

#### additional information:

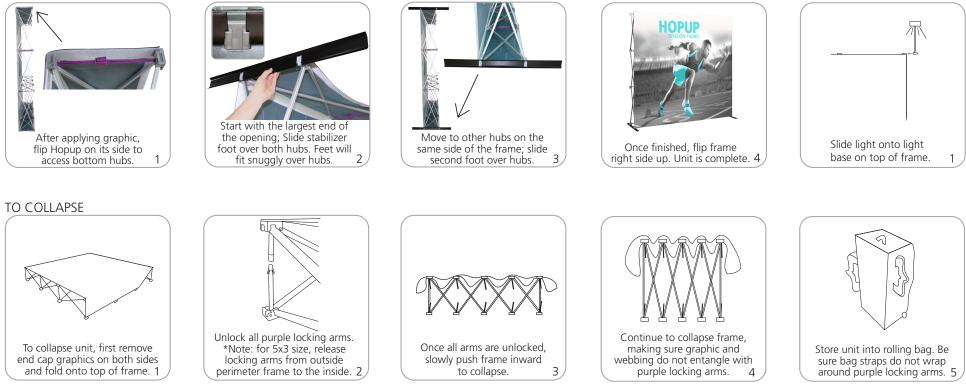
- Graphics sizes changed slightly due to new frame sizes vet old graphics are compatible with new frames
- Replacement parts available for old and new Hopup
- Refer to page 4 for curved Hopup frame footprints
- Lights & accessories are compatible from old to new desian
- 4x3 Hopup now packs with a rollerbag into the OCP or OC-HOP case (optional upgrade)

1

#### HOPUP GRAPHIC ATTACHMENT



#### ATTACH STABILIZER FEET



### to ensure quality, please note:



If the webbing is wrapped around the purple locking arm, the arm can snap off when opening the unit.



When setting up, ensure that the arms are aligned. If not, the arms will snap when pressure is applied.



When packing unit in the bag, ensure that the strap is not partially wrapped around an arm. If it is, the arm will snap when pulled out of the bag.



When placing in a non-roller bag, ensure that arms are not outside of the bag.

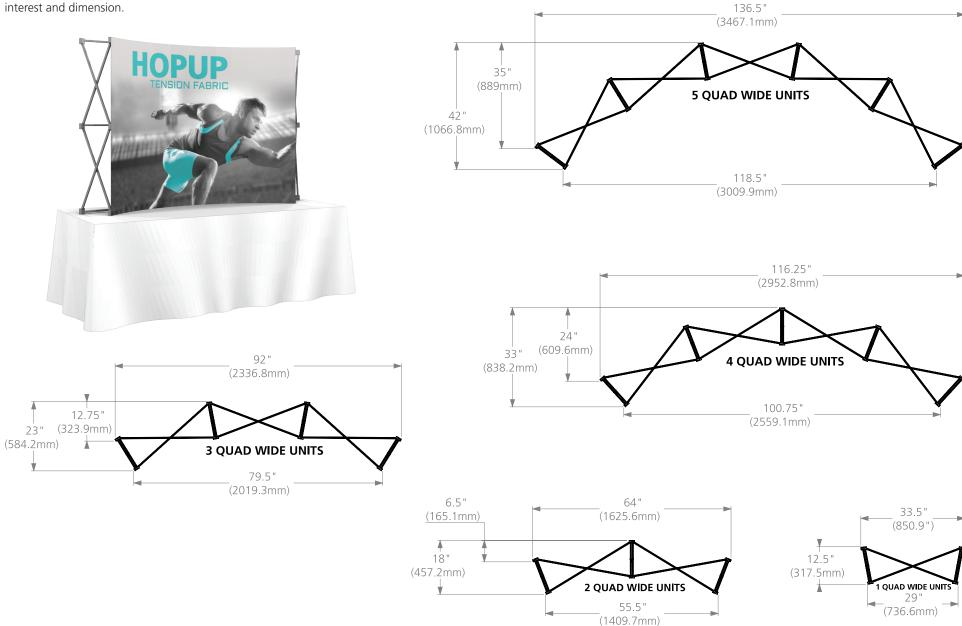


TO ATTACH LIGHTS

Do not use the purple locking arm to lift unit. ALWAYS lift by the frame.

# **Curved Hopup**

The curved HopUp gives your tension fabric backwall visual interest and dimension.

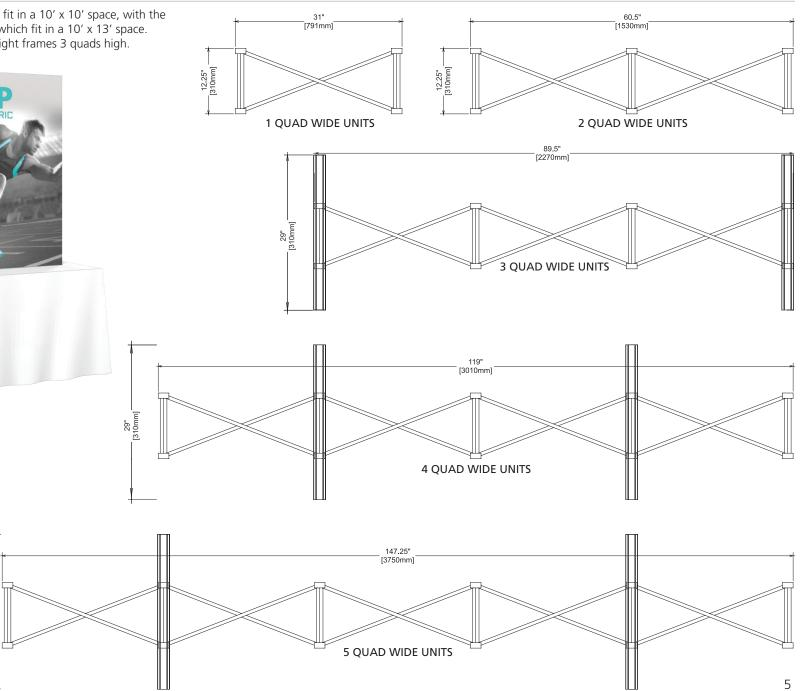


# **Straight Hopup**

29" [310mm]

711111

Straight Hopup frame footprints fit in a  $10' \times 10'$  space, with the exception of 5 quad wide units which fit in a  $10' \times 13'$  space. Stabilizer feet present on all straight frames 3 quads high.



# **Check out these related products:**



Hopup 1x1 Straight



Hopup 1x3 Straight



Hopup 2x1 Straight



Hopup 2x2 Straight



Hopup 3x2 Straight



Hopup 2x3 Straight



Hopup 3x3 Straight



Hopup 3x2 Curved



Hopup 5x3 Curved



Hopup 4x3 Straight



Hopup 2x3 Curved







Hopup 5x3 Straight



Hopup 3x3 Curved



Hopup 2x2 Curved

Hopup 4x3 Curved