Formulate 10' Vertical Curve - Kit 5

FMLT-WV10-05

Formulate™ is a collection of sophisticated, ergonomically designed exhibit booths. Formulate combines state-of-the-art zipper pillowcase dye-sublimated fabric coverings with advanced lightweight aluminum structures to provide unique design, functionality, and style. The excellence of the Formulate line of displays, hanging structures and products is simply unmatched. Stretch fabric graphics are hand-sewn, durable and dry-cleanable.



We are continually improving and modifying our product range and reserve the right to vary the specifications without prior notice. All dimensions and weights quoted are approximate and we accept no responsibility for variance. E&OE. See Graphic Templates for graphic bleed specifications.

features and benefits:

- State-of-the-art 30mm aluminum tube frame with snap button assembly
- Four laminate color options available
- Countertop holds max 10 lbs / 4.5 kg
- Kit includes: one frame, one dye-sublimated zipper pillowcase graphic, table, stand-off literature pockets, and one wheeled molded OCL and OCH2 storage case
- Lifetime hardware warranty against manufacturer defects

dimensions:

Hardware	Graphic
Assembled unit:	Total visual area:
117.7"w x 96.25"h x 37.65"d	114"w x 94.5"h
Counter dimensions:	Stand-off graphic total visual area:
20.5"w x 1.2"h x 11.8"d	Top & bottom: 21"w x 17.5"h
Stand-off literature rack:	
23.6"w x 92.7"h x 19.15"d	Please be sure to include a 2" bleed
Approximate weight (includes graphics):	around the perimeter.
49.63 lbs / 22.5 kg	Refer to related graphic template for
	more information.
Shipping	Vi-i+.
	Visit: www.exhibitors-handbook.com/
Shipping dimensions - ships in two cases:	graphic-templates
One OCL case: 19"l x 19"w x 56"h One OCH2 case: 52"l x 30"w x 15"h	grapine templates
OHE OCHZ Case. 32 1 X 30 W X 13 11	
Approximate shipping weight (with cases):	

additional information:

Graphic materials:

110 lbs / 50 kg

Dye-sublimated zipper pillowcase fabric, 3mm white PVC

Table colors:



silver





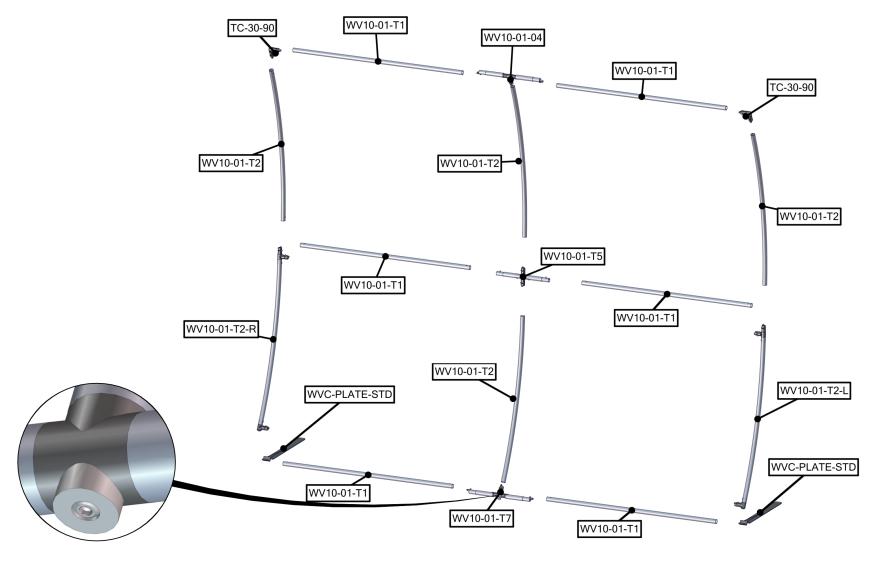




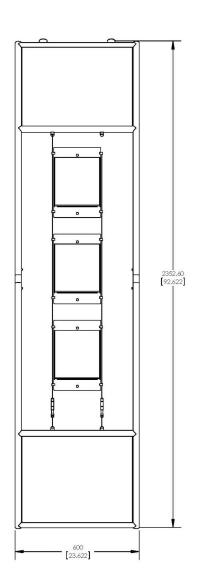


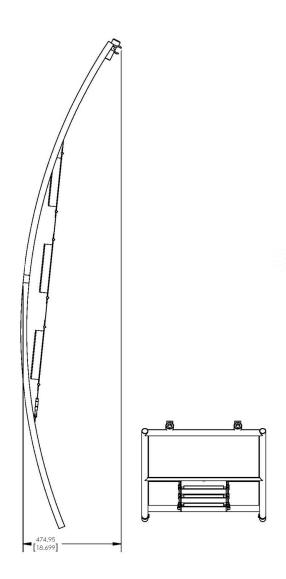
www.display-setup-animations.com

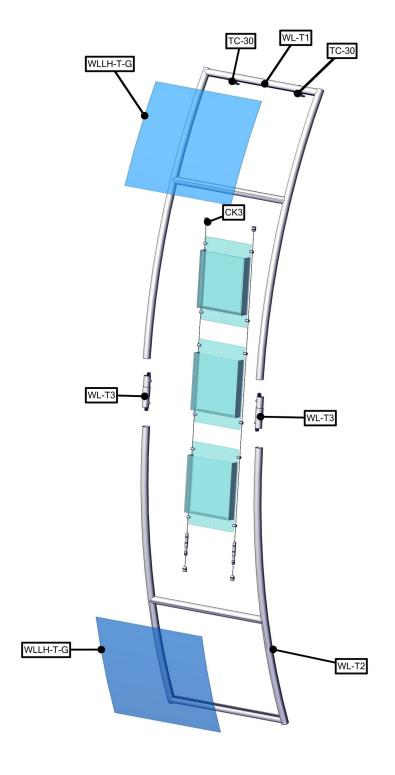
Parts Included		
Part Label	Qty	Part Code
FABRIC GRAPHIC	x1	WV10-01-G
LN114 BOLT	x2	LN114 BOLT
90 DEGREE ELBOW JOINT FOR 30MM TUBING	x2	TC-30-90
1270MM X 30MM TUBE	х6	WV10-01-T1
30MM CURVED TUBE WITH PART T AND 90B LEFT SIDE	x1	WV10-01-T2-L
30MM CURVED TUBE WITH PART T AND 90B RIGHT SIDE	x1	WV10-01-T2-R
R2250 (1163MM ARC) CURVED TUBE	x4	WV10-01-T2
(2) 128MM TUBES SWAGED WITH PART TC-30-T	x2	WV10-01-T7
(2) 128MM TUBES SWAGED WITH PART TC-30-X	x1	WV10-01-T5
STEEL PLATE FOR WVC	x2	WVC-PLATE-STD



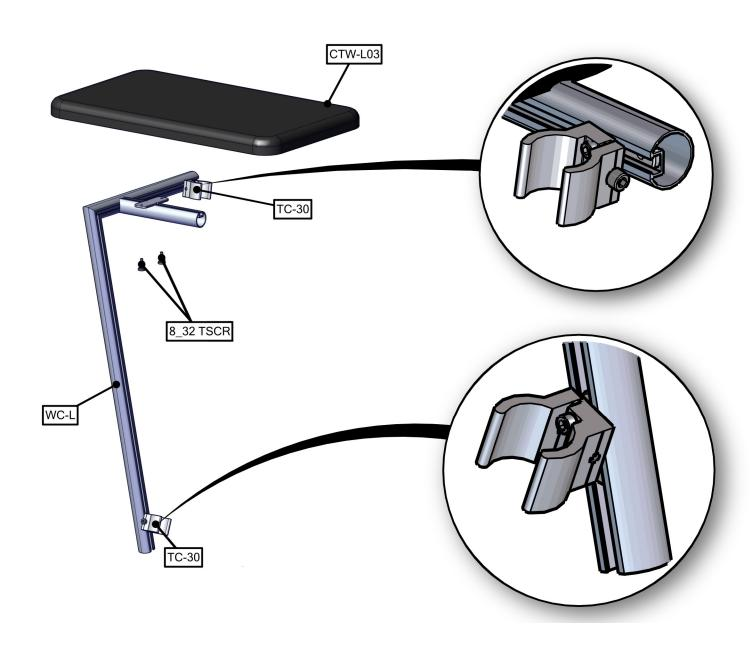
Parts Included – Ladder				
Part Label	Qty	Part Code		
CABLES WITH (3) LITERATURE POCKETS	x1	CK3		
SILVER ANODIZE FINISH 30MM TUBE CLAMP	x2	TC-30		
30MM TUBE SECTION	x2	WL-T3		
TOP SINTRA GRAPHICS	x2	WLLH-T-G		
30MM TUBE SECTION	x1	WL-T2		
30MM TUBE SECTION	x1	WL-T1		



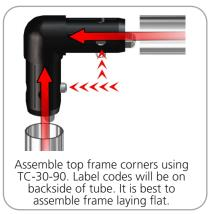


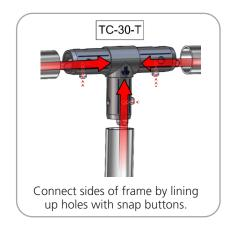


Parts Included				
Part Label	Qty	Part Code		
8/32 THUMB SCREW	x2	8_32_TSCR		
520 X 300 X 30 COUNTER	x1	CTW_L03		
SILVER ANODIZE FINISH 30MM TUBE CLAMP	x2	TC-30		
MOUNTED TABLE TOP WITH SUPPORT BRACKET LEFT OR RIGHT SIDE	x1	WC-L OR WC-R		



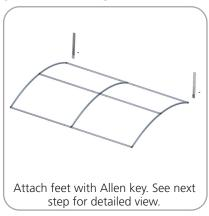
STEP 1: ASSEMBLE FRAME

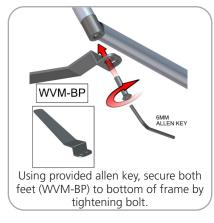




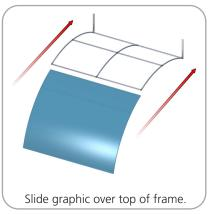


STEP 2: ATTACH FEET





STEP 3: ATTACH GRAPHIC

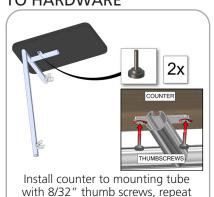


Zipper

Zipper

Zip fabric closed as shown along bottom.

STEP 4: ATTACH COUNTER TO HARDWARE

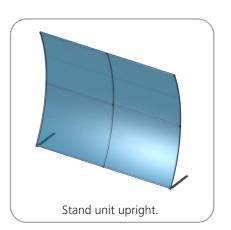


for second screw.

STEP 5: ATTACH COUNTER TO BACKWALL



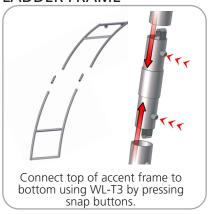
Secure tube clamp TC-30 around backwall at desired height and tighten with 3/16" hex key tool.



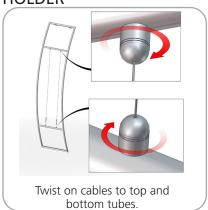


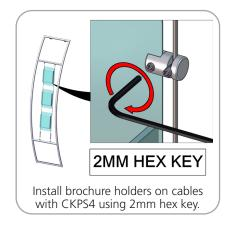
Secure second tube clamp TC-30 around backwall and tighten with 3/16" hex key tool.

STEP 6: ASSEMBLE STAND-OFF LADDER FRAME

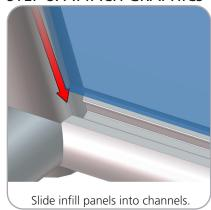


STEP 7: ATTACH LITERATURE HOLDER

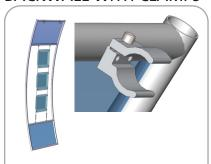




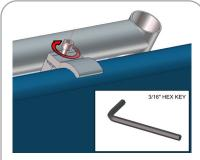
STEP 8: ATTACH GRAPHICS



STEP 9: ATTACH TO BACKWALL WITH CLAMPS



Tube clamps will come attached to frame. Position accent in front of backwall in desired location.



Using provided 3/16" hex key, rotate bolt clockwise to secure accent to top of fabric backwall.

Check out these related products:

The Formulate line is a collection of stylish, ergonomically designed tabletop, 8ft, 10ft, 20ft exhibits, hanging structures, and display accessories. Formulate combines state-of-the-art zipper pillowcase dye-sublimated fabric coverings with a premium lightweight aluminum structure.

Formulate is efficient, easy to assemble and disassemble, and offers remarkable style options and choices.



Formulate Tabletops



Formulate 8ft Kits



Formulate 10ft Kits (Horizontal Curve)



Formulate 10ft Kits (Vertical Curve)



Formulate 10ft Kits (Straight)



Formulate Hanging Structures

Technology Consulting Services