Formulate 10' Vertical Curve - Kit 4

FMLT-WV10-04

Formulate[™] is a collection of sophisticated, ergonomically designed exhibit booths. Formulate combines state-of-the-art zipper pillowcase dye-sublimated fabric coverings with advanced lightweight aluminum structures to provide unique design, functionality, and style. The excellence of the Formulate line of displays, hanging structures and products is simply unmatched. Stretch fabric graphics are hand-sewn, durable and dry-cleanable.



We are continually improving and modifying our product range and reserve the right to vary the specifications without prior notice. All dimensions and weights quoted are approximate and we accept no responsibility for variance. E&OE. See Graphic Templates for graphic bleed specifications.

features and benefits:

- State-of-the-art 30mm aluminum tube frame with snap button assembly
- Features 20" wide counter
- Lifetime hardware warranty against manufacturer defects

- Kit includes: one frame, one dye-sublimated zipper pillowcase graphic, one Lumina 8-50 watt spot lights, 4ft graphic header, stand-off counter ladder, and one wheeled molded OCL and OCH2 storage case

dimensions:

Hardware	Graphic	
Assembled unit: 114"w x 95.15"h x 38.5"d	Total visual area: 114"w x 94.5"h	
Stand-off counter: 23.6"w x 92.7"h x 21.2"d 4ft Header: 47.25"w x 11.8125"h	4ft. graphic header total visual area: 47.25"w x 11.8125"h	
Approximate weight (includes graphics): 64.43 lbs / 29.22 kg	Stand-off graphic total visual area: Top: 21"w x 17.5"h Bottom: 21"w x 38.6875"h	
Shipping	Please be sure to include a 2" bleed	
Shipping dimensions - ships in two cases: One OCL case: 19"l x 19"w x 56"h	around the perimeter.	
One OCH2 case: 52"l x 30"w x 15"h	Refer to related graphic template for more information.	
Approximate shipping weight (with cases): 106.43 lbs / 48.3 kg		

additional information:

Graphic materials:

Dye-sublimated zipper pillowcase fabric, 3mm white PVC, 6mm white PVC

Countertop holds max 10 lbs / 4.5 kg

Table colors:



silver



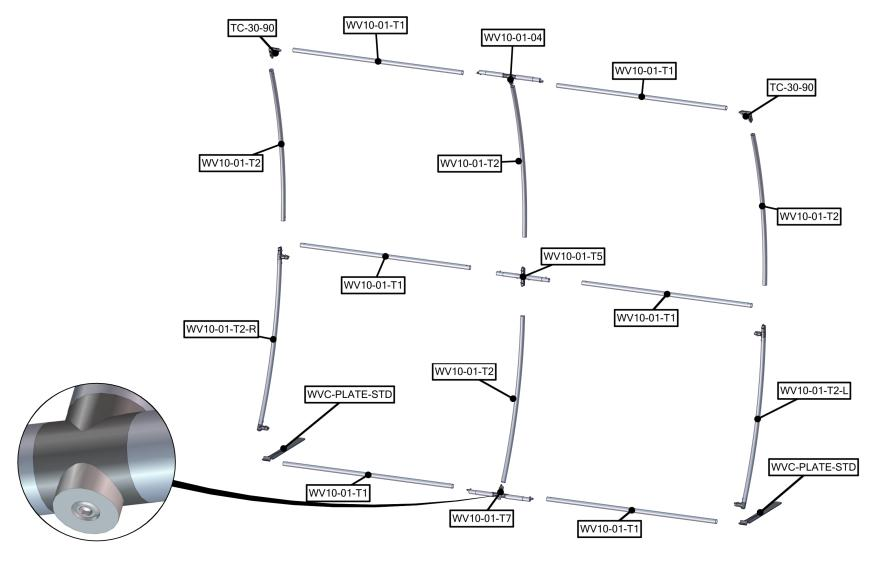






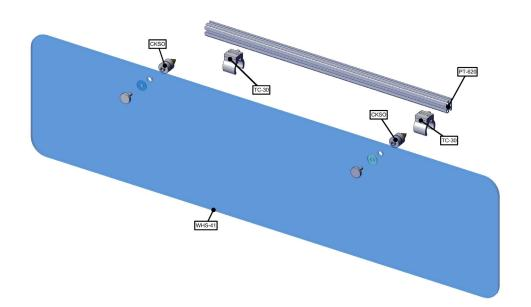


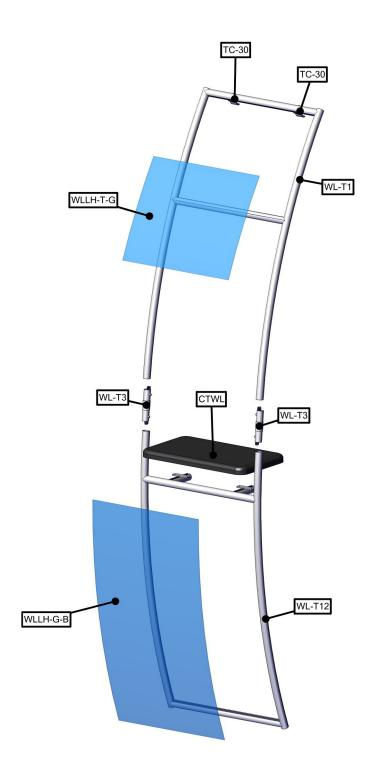
Parts Included		
Part Label	Qty	Part Code
FABRIC GRAPHIC	x1	WV10-01-G
LN114 BOLT	x2	LN114 BOLT
90 DEGREE ELBOW JOINT FOR 30MM TUBING	x2	TC-30-90
1270MM X 30MM TUBE	х6	WV10-01-T1
30MM CURVED TUBE WITH PART T AND 90B LEFT SIDE	x1	WV10-01-T2-L
30MM CURVED TUBE WITH PART T AND 90B RIGHT SIDE	x1	WV10-01-T2-R
R2250 (1163MM ARC) CURVED TUBE	x4	WV10-01-T2
(2) 128MM TUBES SWAGED WITH PART TC-30-T	x2	WV10-01-T7
(2) 128MM TUBES SWAGED WITH PART TC-30-X	x1	WV10-01-T5
STEEL PLATE FOR WVC	x2	WVC-PLATE-STD



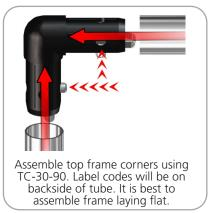
Parts Included			
Part Label	Qty	Part Code	
520 X 300 X 30 COUNTER	x1	CTWL03	
SILVER ANOXIZE FINISH 30MM TUBE CLAMP	x2	TC-30	
30MM TUBE SECTION	x2	WL-T3	
30MM TUBE SECTION	x1	WL-T12	
30MM TUBE SECTION	x1	WL-T1	
TOP SINTRA GRAPHIC	x1	WLLH-T-G	
BOTTOM SINTRA GRAPHIC	x1	WLLH-G-B	

Parts Included – 4ft		
Part Label	Qty	Part Code
CKSO STAND OFF WITH NT1	x2	CKSO
SILVER ANODIZE FINISH 30MM TUBE CLAMP	x2	TC-30
48.25"W X 12.8136"H GRAPHIC	x1	WHS-41
620MM LENGTH OF PT EXTRUSION	x1	PT-620





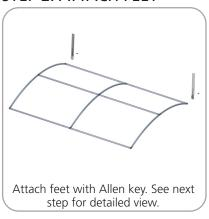
STEP 1: ASSEMBLE FRAME



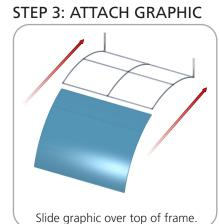


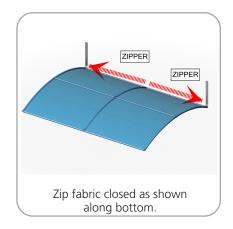




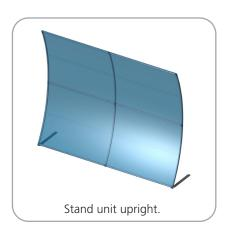


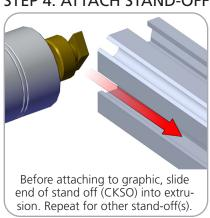


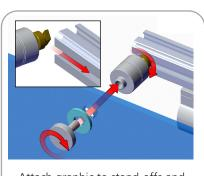




STEP 4: ATTACH STAND-OFF

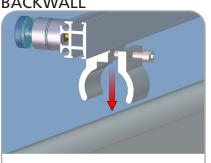




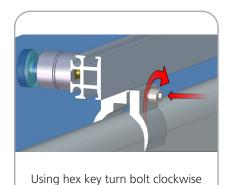


Attach graphic to stand-offs and extrusion with washer & other end of stand-off. Turn clockwise to secure.

STEP 5: ATTACH TO BACKWALL



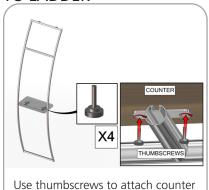
Once graphic is attached to stand-offs and extrusion, position tube clamps (TC-30) onto backwall.



STEP 8: ATTACH COUNTER TO LADDER

to tighten tube clamps, securing

graphic header to backwall.

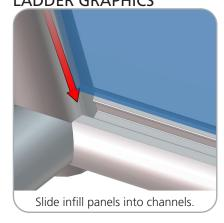


to hardware.

STEP 6: ATTACH LIGHTS



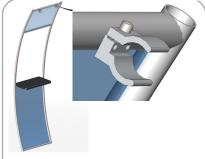
STEP 9: ATTACH STAND-OFF **LADDER GRAPHICS**





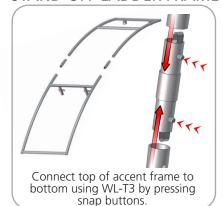
Attach clamp with light on top of the frame (after fabric graphic). Turn clockwise to tighten.

STEP 10: ATTACH LADDER TO **BACKWALL WITH CLAMPS**



Tube clamps will come attached to frame. Position accent in front of backwall in desired location.

STEP 7: ASSEMBLE STAND-OFF LADDER FRAME





Using provided 3/16" hex key, rotate bolt clockwise to secure accent to top of fabric backwall.

Check out these related products:

The Formulate line is a collection of stylish, ergonomically designed tabletop, 8ft, 10ft, 20ft exhibits, hanging structures, and display accessories. Formulate combines state-of-the-art zipper pillowcase dye-sublimated fabric coverings with a premium lightweight aluminum structure.

Formulate is efficient, easy to assemble and disassemble, and offers remarkable style options and choices.



Formulate Tabletops



Formulate 8ft Kits



Formulate 10ft Kits (Horizontal Curve)



Formulate 10ft Kits (Vertical Curve)



Formulate 10ft Kits (Straight)





Formulate Hanging Structures