Formulate 10' Vertical Curve - Kit 2

FMLT-WV10-02

Formulate[™] is a collection of sophisticated, ergonomically designed exhibit booths. Formulate combines state-of-the-art zipper pillowcase dye-sublimated fabric coverings with advanced lightweight aluminum structures to provide unique design, functionality, and style. The excellence of the Formulate line of displays, hanging structures and products is simply unmatched. Stretch fabric graphics are hand-sewn, durable and dry-cleanable.



We are continually improving and modifying our product range and reserve the right to vary the specifications without prior notice. All dimensions and weights quoted are approximate and we accept no responsibility for variance. E&OE. See Graphic Templates for graphic bleed specifications.

features and benefits:

- State-of-the-art 30mm aluminum tube frame with snap button assembly
- Easy to store and ship
- Four laminate color options available
- Countertop holds max 10 lbs / 4.5 kg
- Kit includes: one frame, one dye-sublimated zipper pillowcase graphic, 6ft. graphic header, left mounted counter, and one wheeled molded OCL storage case
- Lifetime hardware warranty against manufacturer defects

dimensions:

Hardware	Graphic
Assembled unit: 117.7"w x 94.45"h x 34.5"d	Total visual area: 114"w x 94.5"h
6ft header: 70.875"w x 11.8125"h	6ft. graphic header total visual area: 70.875"w x 11.8125"h
Countertop dimensions:	
20.5"w x 1.2"h x 11.8"d	Please be sure to include a 2" bleed around the perimeter.
Approximate weight (includes graphics):	and the permittee
52.83 lbs / 24 kg	Refer to related graphic template for
Shipping	Visit:
hipping dimensions: www.exhibitors-handbook.com one OCL case: 19"l x 19"w x 56"h graphic-templates	www.exhibitors-handbook.com/
Approximate shipping weight (with case):	

additional information:

Graphic materials:

86.63 lbs / 39.3 kg

Dye-sublimated zipper pillowcase fabric, 6mm white PVC

- Countertop holds max 10 lbs / 4.5 kg


Table colors:







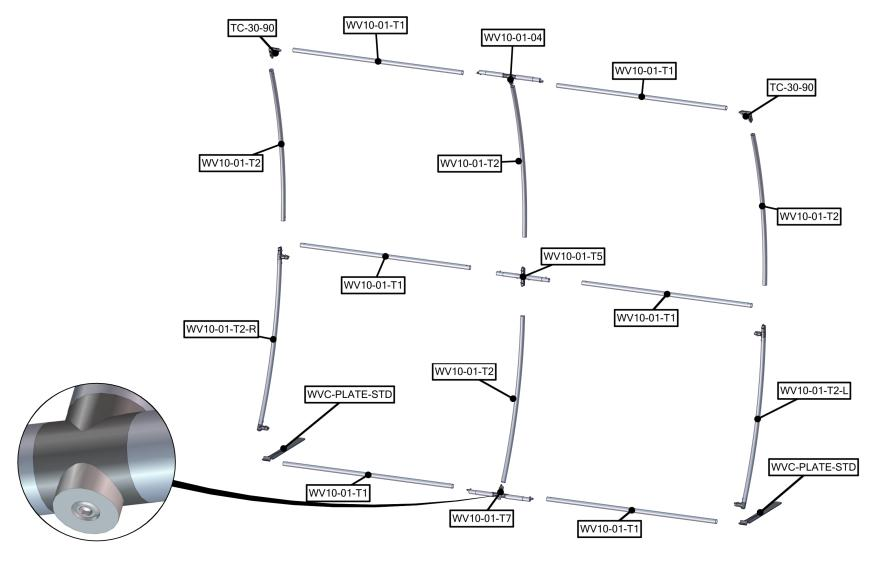






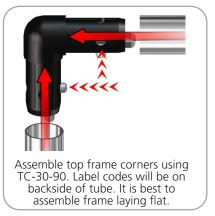
www.display-setup-animations.com

Parts Included			
Part Label	Qty	Part Code	
FABRIC GRAPHIC	x1	WV10-01-G	
LN114 BOLT	x2	LN114 BOLT	
90 DEGREE ELBOW JOINT FOR 30MM TUBING	x2	TC-30-90	
1270MM X 30MM TUBE	х6	WV10-01-T1	
30MM CURVED TUBE WITH PART T AND 90B LEFT SIDE	x1	WV10-01-T2-L	
30MM CURVED TUBE WITH PART T AND 90B RIGHT SIDE	x1	WV10-01-T2-R	
R2250 (1163MM ARC) CURVED TUBE	x4	WV10-01-T2	
(2) 128MM TUBES SWAGED WITH PART TC-30-T	x2	WV10-01-T7	
(2) 128MM TUBES SWAGED WITH PART TC-30-X	x1	WV10-01-T5	
STEEL PLATE FOR WVC	x2	WVC-PLATE-STD	



Parts Included - Mounter Counter
Parts included - Mounter Counter Part Label
8/32 THUMB SCREW
520 X 300 X 30 COUNTER
ILVER ANODIZE FINISH 30MM TUBE CLAMP
MOUNTED TABLE TOP WITH SUPPORT BRACKET
LEFT OR RIGHT SIDE
Parts Included – 6ft Header Part Label Qt CKSO STAND OFF WITH NT1 x4 SILVER ANODIZE FINISH 30MM TUBE CLAMP x2 35.43 "W X 12.8139"H GRAPHIC x2 1200MM LENGTH OF PT EXTRUSION x1

STEP 1: ASSEMBLE FRAME

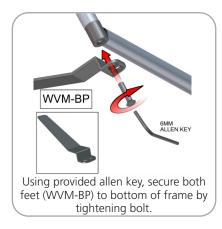




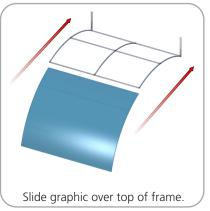


STEP 2: ATTACH FEET





STEP 3: ATTACH GRAPHIC

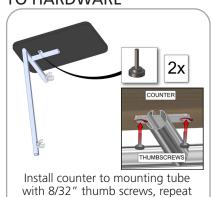


Zipper

Zipper

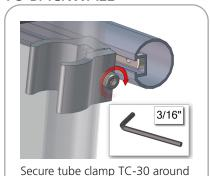
Zip fabric closed as shown along bottom.

STEP 4: ATTACH COUNTER TO HARDWARE



for second screw.

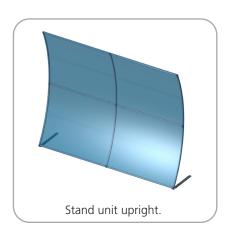
STEP 5: ATTACH COUNTER TO BACKWALL



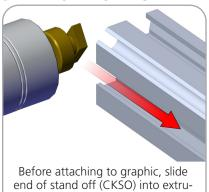
Secure tube clamp TC-30 around backwall at desired height and tighten with 3/16" hex key tool.



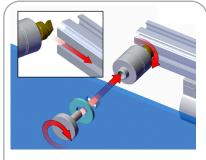
Secure second tube clamp TC-30 around backwall and tighten with 3/16" hex key tool.



STEP 6: ATTACH HEADER STAND-OFF TO BACKWALL

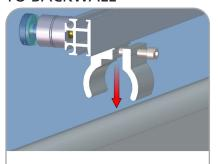


sion. Repeat for other stand-off(s).

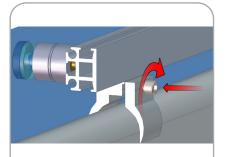


Attach graphic to stand-offs and extrusion with washer & other end of stand-off. Turn clockwise to secure.

STEP 7: ATTACH HEADER TO BACKWALL



Once graphic is attached to stand-offs and extrusion, position tube clamps (TC-30) onto backwall.



Using hex key turn bolt clockwise to tighten tube clamps, securing graphic header to backwall.

Check out these related products:

The Formulate line is a collection of stylish, ergonomically designed tabletop, 8ft, 10ft, 20ft exhibits, hanging structures, and display accessories. Formulate combines state-of-the-art zipper pillowcase dye-sublimated fabric coverings with a premium lightweight aluminum structure.

Formulate is efficient, easy to assemble and disassemble, and offers remarkable style options and choices.



Formulate Tabletops



Formulate 8ft Kits



Formulate 10ft Kits (Horizontal Curve)



Formulate 10ft Kits (Vertical Curve)



Formulate 10ft Kits (Straight)





Formulate Hanging Structures