Formulate 10' Horizontal Curve - Kit 4

FMLT-WH10-04

Formulate™ is a collection of sophisticated, ergonomically designed exhibit booths. Formulate combines state-of-the-art zipper pillowcase dye-sublimated fabric coverings with advanced lightweight aluminum structures to provide unique design, functionality, and style. The excellence of the Formulate line of displays, hanging structures and products is simply unmatched. Stretch fabric graphics are hand-sewn, durable and dry-cleanable.



We are continually improving and modifying our product range and reserve the right to vary the specifications without prior notice. All dimensions and weights quoted are approximate and we accept no responsibility for variance. E&OE. See Graphic Templates for graphic bleed specifications.

features and benefits:

- State-of-the-art 30mm aluminum tube frame with snap button assembly
- Easy to store and ship
- Quick to set up

- Kit includes: one frame, one dye-sublimated zipper pillowcase graphic, stand-off literature rack, and one wheeled molded OCL and OCH2 storage case
- Lifetime hardware warranty against manufacturer defects

dimensions:

Graphic
Total visual area: 123.125"w x 92"h
Stand-off graphic total visual area: Top & bottom: 21"w x 17.5"h
Please be sure to include a 2" bleed around the perimeter.
Refer to related graphic template for more information.
Visit:
www.exhibitors-handbook.com/ graphic-templates

additional information:

Graphic material:

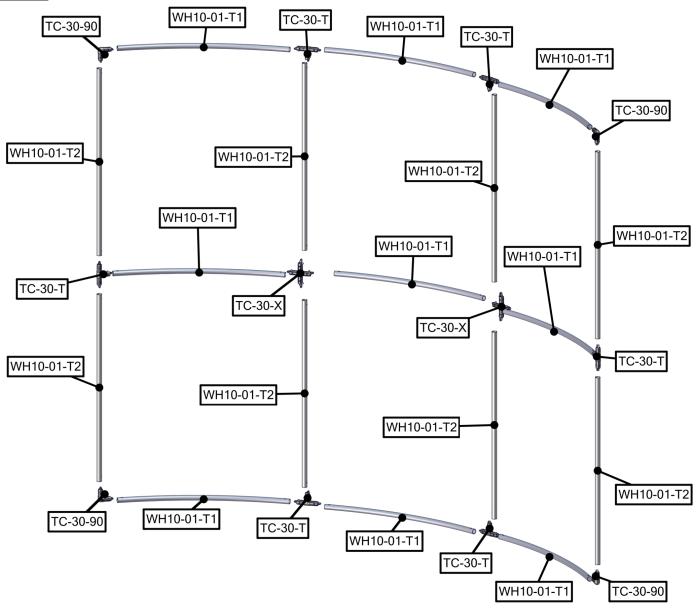
Dye-sublimated zipper pillowcase fabric, 3mm white PVC

Optional accessories: Lumina 8-50 watt halogen lighting, graphic header, larger freight cases

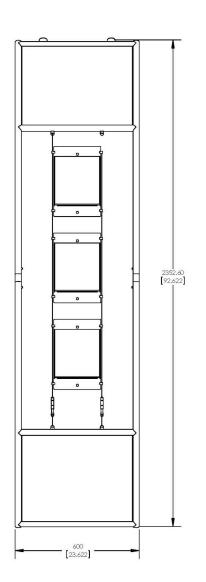


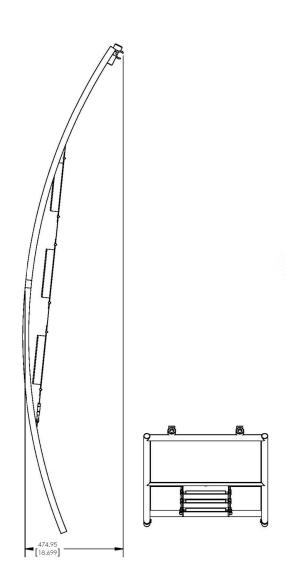
www.display-setup-animations.com

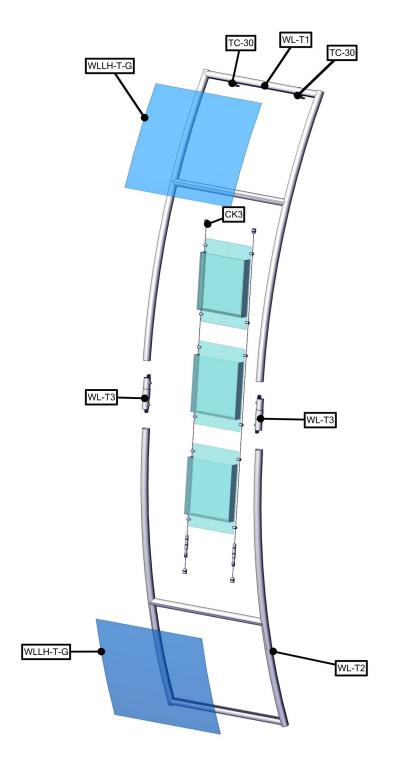
Parts Included		
Part Label	Qty	Part Code
FABRIC GRAPHIC	x1	WH10-01-G
90 DEGREE ELBOW JOINT FOR 30MM TUBING	x4	TC-30-90
T JUNCTION FOR 30MM TUBING	х6	TC-30-T
4 WAY JUNCTION FOR 30MM TUBING	x2	TC-30-X
R2000MM X 30MM TUBE (997MM ARC)	x9	WH10-01-T1
1114MM X 30MM TUBE	х8	WH10-01-T2



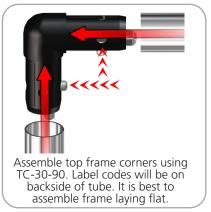
Parts Included – Ladder			
Part Label	Qty	Part Code	
CABLES WITH (3) LITERATURE POCKETS	x1	CK3	
SILVER ANODIZE FINISH 30MM TUBE CLAMP	x2	TC-30	
30MM TUBE SECTION	x2	WL-T3	
TOP SINTRA GRAPHICS	x2	WLLH-T-G	
30MM TUBE SECTION	x1	WL-T2	
30MM TUBE SECTION	x1	WL-T1	

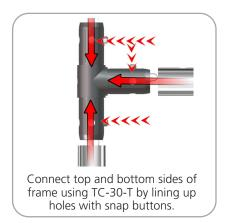





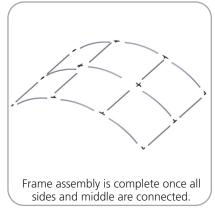


STEP 1: ASSEMBLE FRAME

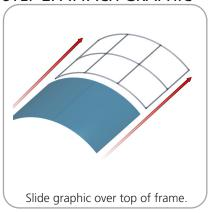








STEP 2: ATTACH GRAPHIC

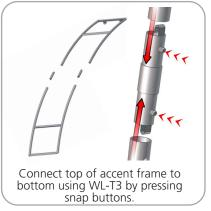


Zipper

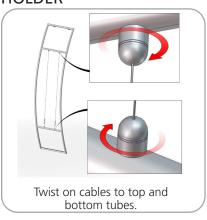
Zip fabric closed as shown along bottom.

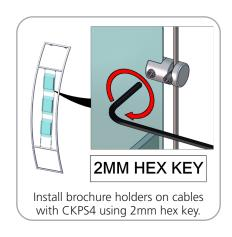
Stand unit upright.

STEP 3: ASSEMBLE STAND-OFF LADDER FRAME

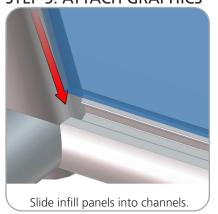


STEP 4: ATTACH LITERATURE HOLDER

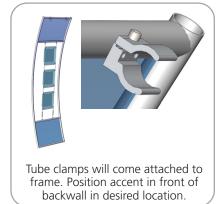


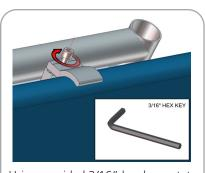


STEP 5: ATTACH GRAPHICS



STEP 6: ATTACH TO BACKWALL WITH CLAMPS





Using provided 3/16" hex key, rotate bolt clockwise to secure accent to top of fabric backwall.

Check out these related products:

The Formulate line is a collection of stylish, ergonomically designed tabletop, 8ft, 10ft, 20ft exhibits, hanging structures, and display accessories. Formulate combines state-of-the-art zipper pillowcase dye-sublimated fabric coverings with a premium lightweight aluminum structure.

Formulate is efficient, easy to assemble and disassemble, and offers remarkable style options and choices.



Formulate Tabletops



Formulate 8ft Kits



Formulate 10ft Kits (Horizontal Curve)



Formulate 10ft Kits (Vertical Curve)



Formulate 10ft Kits (Straight)





Formulate Hanging Structures