Formulate 10' Horizontal Curve - Kit 10

FMLT-WH10-10

Formulate™ is a collection of sophisticated, ergonomically designed exhibit booths. Formulate combines state-of-the-art zipper pillowcase dye-sublimated fabric coverings with advanced lightweight aluminum structures to provide unique design, functionality, and style. The excellence of the Formulate line of displays, hanging structures and products is simply unmatched. Stretch fabric graphics are hand-sewn, durable and dry-cleanable.



We are continually improving and modifying our product range and reserve the right to vary the specifications without prior notice. All dimensions and weights quoted are approximate and we accept no responsibility for variance. E&OE. See Graphic Templates for graphic bleed specifications.

features and benefits:

- State-of-the-art 30mm aluminum tube frame with snap button assembly
- Easy to store and ship
- Quick to set up

- Kit includes: one frame, one dye-sublimated zipper pillowcase graphic, stand-off pillowcase graphic ladder, and one wheeled molded OCL storage case
- Lifetime hardware warranty against manufacturer defects

dimensions:

Hardware	Graphic
Assembled unit: 112"w x 92.68"h x 34.84"d	Total visual area: 123.125"w x 92"h
Stand-off pillowcase graphic ladder: 23.6"w x 92.7"h x 17.7"d	Stand-off graphic total visual area: 23.6"w x 97"h
Approximate weight (includes graphics): 33.5 lbs / 15.2 kg	Please be sure to include a 2" bleed around the perimeter.
Shipping	Refer to related graphic template for more information.
Shipping dimensions: One OCL case: 19"l x 19"w x 56"h Approximate shipping weight (with case): 53.5 lbs / 24.26	Visit: www.exhibitors-handbook.com/ graphic-templates

additional information:

Graphic material:

Dye-sublimated zipper pillowcase fabric

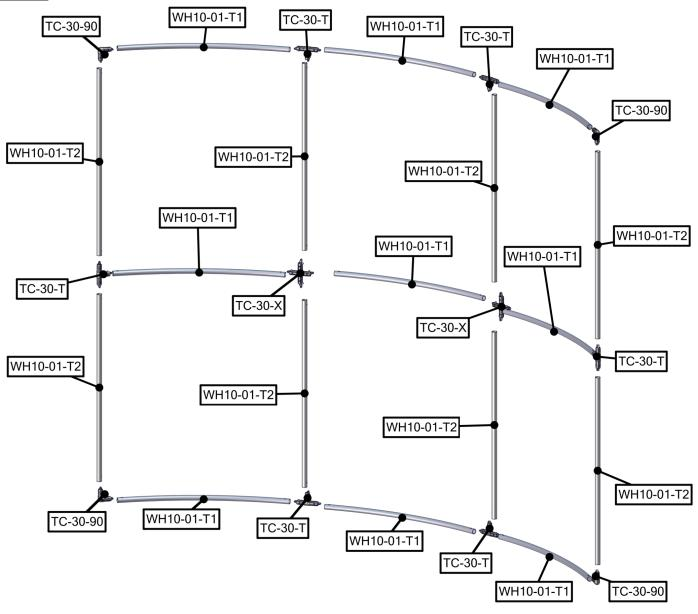
Optional Accessories:

Lumina 8-50 watt halogen lighting, literature pocket, stand-off graphic shelf, graphic header, larger freight cases




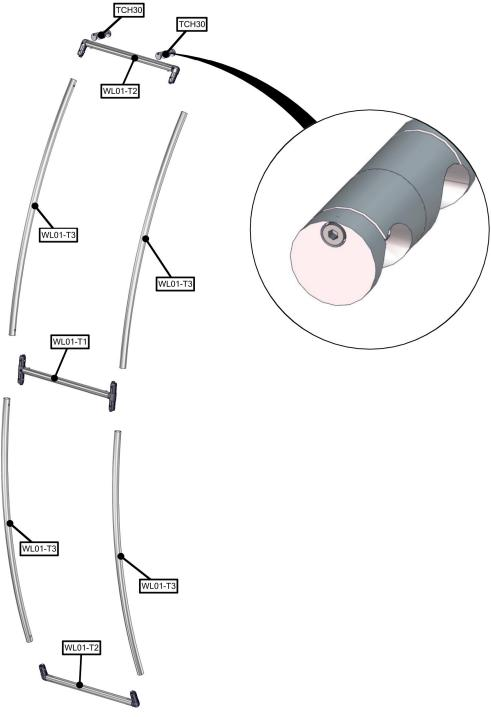
www.display-setup-animations.com

Parts Included				
Part Label	Qty	Part Code		
FABRIC GRAPHIC	x1	WH10-01-G		
90 DEGREE ELBOW JOINT FOR 30MM TUBING	x4	TC-30-90		
T JUNCTION FOR 30MM TUBING	х6	TC-30-T		
4 WAY JUNCTION FOR 30MM TUBING	x2	TC-30-X		
R2000MM X 30MM TUBE (997MM ARC)	x9	WH10-01-T1		
1114MM X 30MM TUBE	х8	WH10-01-T2		

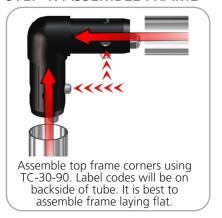


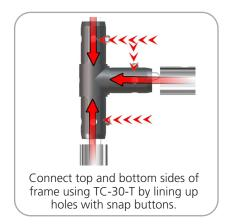
Parts Included – Ladder		
Part Label	Qty	Part Code
FABRIC PILLOWCASE GRAPHIC	x1	WL01-G
BACKWALL CONNECT WITH (2) TCH30 BACK TO BACK	x2	TCH30
535MM X 30MM TUBE WITH PART TC-30-T BOTH ENDS	x1	WL01-T1
535MM X 30MM TUBE WITH (2) TC-30-90T	x2	WL01-T2
R2000MM X 30MM TUBE (97MM ARC)	x4	WL01-T3




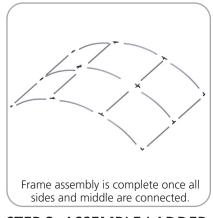


STEP 1: ASSEMBLE FRAME

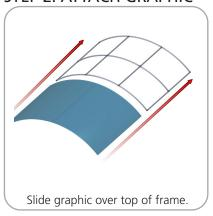








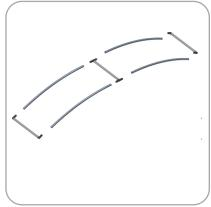
STEP 2: ATTACH GRAPHIC

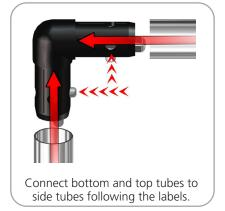


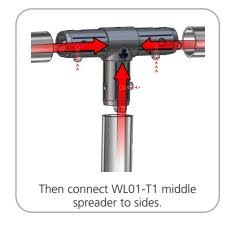


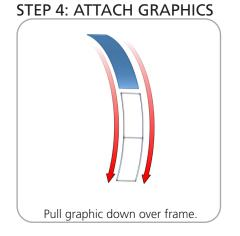
Stand unit upright.

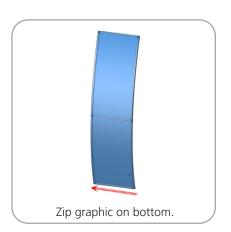
STEP 3: ASSEMBLE LADDER FRAME



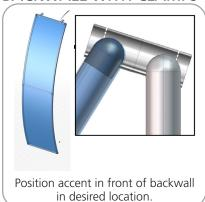


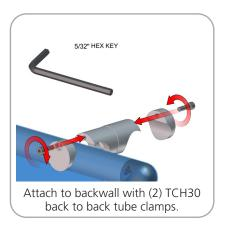






STEP 5: ATTACH TO BACKWALL WITH CLAMPS





Check out these related products:

The Formulate line is a collection of stylish, ergonomically designed tabletop, 8ft, 10ft, 20ft exhibits, hanging structures, and display accessories. Formulate combines state-of-the-art zipper pillowcase dye-sublimated fabric coverings with a premium lightweight aluminum structure.

Formulate is efficient, easy to assemble and disassemble, and offers remarkable style options and choices.



Formulate Tabletops



Formulate 8ft Kits



Formulate 10ft Kits (Horizontal Curve)



Formulate 10ft Kits (Vertical Curve)



Formulate 10ft Kits (Straight)



Formulate Hanging Structures

