# **Directories**

These sleek directories are constructed from the same popular extrusions used in other SignPro products and are customizable for your size specifications. Clear non-glare lenses, double sided adhesive mounting tape and holes for screw mount are optional.

#### **Features and Benefits**



-3 styles to choose from -A great variety of standard sizes -No assembly required -Customize sizes available -Easy, quick graphic changes -Quick shipping

#### **Dimensions**

Hardware Dimensions: See Inside

Graphic Dimensions: See Inside

#### **Additional Information**

Shipping Info:

Shipping weights and dimensions vary depending on the quantity of product ordered. Contact your dealer for your specific weights and dimensions.

Graphic Info: The graphic on the PJF Series is cut adhesive vinyl

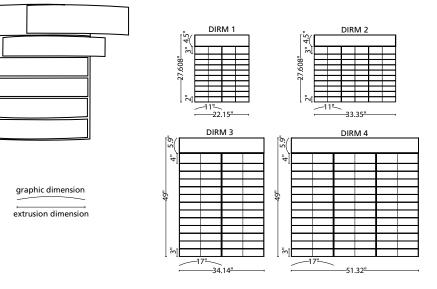




### **DIRM Series** Modular

left & right endcaps

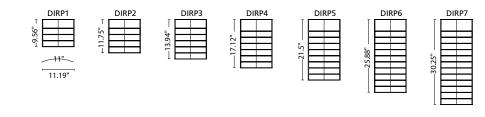
## DIRL Series Landscape left & right endcaps

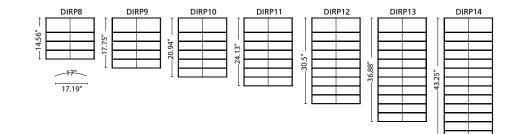


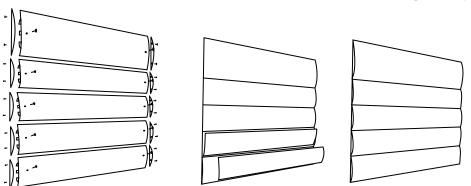
#### **DIRP Series** | Portrait

M 

top & bottom endcaps

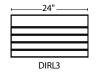












-30"-DIRL4






DIRL5

-36"-

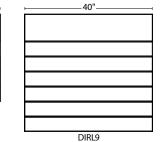
DIRL8

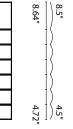


DIRL6









3.93" 3.75" [)

2.36" 2.125"

7.75"

extrusion dimension